

#### **DOMINATORPLUS**

## E3917i Solid Top Induction Range

### Key features

- 5 zone energy efficient induction hob
  - All the usability, versatility and power of a gas solid top combined with the energy efficiency, increased controllability, easy clean and safety of induction.
  - 7.5kW 320 x 320mm central zone
  - 2 x 3kW 160 x 320mm zones right and left
  - 5kW front and 3kW rear zones are 670 x 100mm
- · In-built pan detection
  - No heat generated until a pan is placed on the hob, meaning no wasted energy
- · Ideal for multi-pot and large pot cooking
  - Smaller pots can share zones while larger ones can straddle zones
- · Heavy duty ceramic glass hob
  - Robust and spillages simply wipe clean, no scrubbing required
- Temperature is precisely controllable
  - Change from gentle simmer to rolling boil almost instantly
- Low cooking surface temperature and no naked flames
  - Safer for kitchen staff as reduced risk of burns
- · Very little heat emitted into kitchen
  - Contributes to a more pleasant working environment and existing ventilation doesn't have to work as hard

- 1/1 GN fan-assisted oven
  - 5 shelf positions with 2 shelves supplied
- Wide oven temperature range of 100 250°C
  - Ideal to prepare a wide variety of food
- Twin oven doors with glass panels
  - Monitor cooking progress without losing heat

#### Accessories

- · Oven shelf
- · Factory fitted, adjustable castors
- · Fixed installation kit

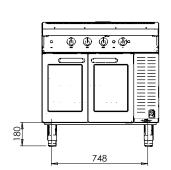
#### Similar Models

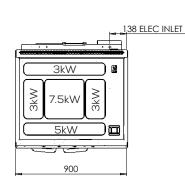
- E3907i solid top induction boiling top
- E3914i 4 x 5kW induction range
- E3913i 4 x 3.5kW induction range
- i91105 4 x 5kW induction range (GP oven)
- i91105C 4 x 5kW induction range (fan-assisted oven)

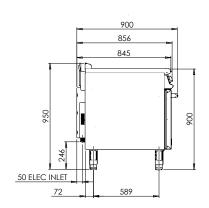
#### **DOMINATORPLUS**

#### E3917i

# Solid Top Induction Range







Unit on castors is the same hob height

Measurements in mm

### Specification details

Electrical rating (kW)	27.5	
Electrical supply voltage	400V 3N~	
Required electrical supply (A)	63A	
Electrical current split (A)	L1: 39.9 L2: 39.9 L3: 39.9	
Element rating - hob (kW)	1 x 7.5, 1 x 5, 3 x 3	
Element rating - oven (kW)	6	
Heat zone sizes (mm)	Centre - 320 x 320	
	Sides - 160 x 320	
	Front & back - 670 x 100	
Minimum pan size (mm)	120	
Oven dimensions (w x d x h - mm)	530 x 535 x 380	
Oven shelf (w x d - mm)	530 x 535	
Gastronorm compatibility	1/1	
Weight (kg)	150	
Packed weight (kg)	165	
Packed dimensions (w x d x h - mm)	1000 x 1000 x 1100	
GTIN numbers	On feet	On castors
	5056466907426	5056466907433

#### Installation notes

Adequate ventilation must be provided to supply sufficient fresh air for combustion and to allow easy removal of any such products that may present a risk to health. Please consult current legislation for details that relate to specific locations.

Install unit on a level, fireproof surface in a well-lit, draught free position. If floor is made of a combustible material, local fire requirements must be checked to ensure compliance.

A clearance of 150mm should be observed between appliance and any combustible wall.

